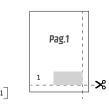
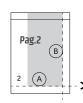
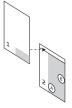
## **SHOE SIZING GUIDE**

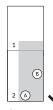
PREPARE THE TOOL





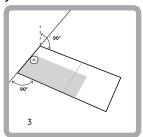




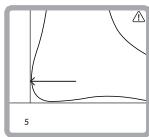




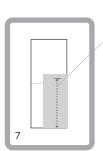
MEASURE THE LENGTH - Place the bottom of the sheet against a wall. Measure wearing the socks you ride in.

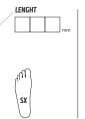


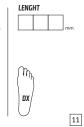












Find your size in the chart below. Half sizes are the same width as the whole size below it. For a wider shoe, move up to the next whole size.

LENGTH(mm)	240.0	246.5	253.5	256.5	260.0	263.5	266.5	270.0	273.5	276.5	280.0	283.5	286.5	290.0	293.5	296.5	300.0
EU	38	39	40	40.5	41	41.5	42	42.5	43	43.5	44	44.5	45	45.5	46	46.5	47
US men	6	6.75	7.5	7.75	8.25	8.75	9	9.5	9.75	10.25	10.75	11	11.5	11.75	12.25	12.75	13
US women	7	7.75	8.5	8.75	9.25	9.75	10	10.5	10.75	11.25	11.75						
UK	5	5.75	6.5	6.75	7.25	7.75	8	8.5	8.75	9.25	9.75	10	10.5	10.75	11.25	11.75	12

Pag. 1

